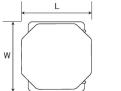
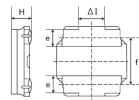
Spec Sheet

SMD Power Inductors (NR series)

NR6045T2R3N





Features

- Item Summary 2.3uH±30%, 3.5A, 6.0x6.0x4.5mm
- Lifecycle Stage

Mass Production

Standard packaging quantity (minimum)
Taping Embossed 1500pcs

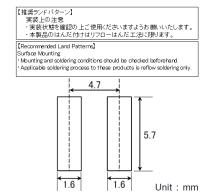
Products characteristics table

Inductance	2.3 uH ± 30 %
Case Size (mm)	6.0x6.0
Rated Current (max)	3.5 A
Saturation Current (max)	6 A
Temperature Rise Current (max)	3.5 A
DC Resistance (max)	27.3 mΩ
DC Resistance (typ)	21 mΩ
LQ Measuring Frequency	100 kHz
Self Resonant Frequency (min)	60 MHz
Operating Temp. Range	-25 to +120 ℃ (Including-self-generated heat)
Temperature characteristic (Inductance change)	± 20 %
RoHS2 Compliance (10 subst.)	Yes
REACH Compliance (173 subst.)	Yes
Halogen Free	Yes
Soldering	Reflow

External Dimensions

Dimension L	6.0 ±0.2 mm
Dimension W	6.0 ±0.2 mm
Dimension H	Max 4.5 mm
Dimension e	1.35 ±0.2 mm
Dimension f	4.0 ±0.2 mm
Dimension Δ1	Typ 2.3 mm

Recommended Land Patterns

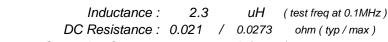


2017.04.30

SMD Power Inductors (NR series)

NR6045T2R3N

Dimension unit : mm unit: inch Length: 6.0 + / - 0.2(0.236 + / - 0.008)Width: 6.0 +/- 0.2 (0.236 + / - 0.008)max.) Height: 4.5 max. (0.177



Saturation Current: 6,000 mA (max) 3,500 mA (max) Temp. rise Current:

> Saturation current typical: 30% reduction from initial L value. Temp rise Current typical: Temperature will rise by 40 deg C

